

Japan

The odd one out

- The economic recovery has been weak, largely hampered by Covid-19, but that leaves some potential for growth.
- Short-term, the economy will enjoy tailwinds from loosening supply chain issues, the weak yen and pent-up private spending. Another fiscal boost in 2023 will support growth, but a global recession will weigh heavy on exporters.
- Inflation is moving higher, but we expect a global recession will keep unions' focus on job security in the spring wage negotiations, obstructing a price-wage spiral.
- Our base case is that Bank of Japan's yield curve control remains in place, but the risk of an involuntary exit with potential large consequences to financial markets has increased significantly.

Bjørn Tangaa Sillemann Senior Analyst +45 45 12 82 29 bjsi@danskebank.dk



Lagging behind

Japan has missed out on the global economic recovery following the first reopening after Covid-19 lockdowns. The pandemic has weighed heavily on the cautious Japanese consumers and on the world's second largest car manufacturer, as supply constraints have been a key obstacle to production. Japan has shipped about 1 million fewer cars in 2020 and 2021 compared to 2019 and the recovery has just picked up slightly during H2 2022, but still far off the pre-pandemic levels of 4.4 million a year. The headwinds to the manufacturing sector have also spilled over to capex. In Q3 2022, GDP remained 2.9% below Q3 2019-levels, far behind the rest of the G7. Capex and private spending have been the key underperformers, and Japan has fallen back to old habits with public spending as a key growth driver. A strong trend in machinery orders bodes well for a recovery in corporate investments in the short-term, but a global recession will likely keep capex below pre-pandemic levels. For two years, households have saved extensively, as soft lockdowns continuously weighed on consumers. Only in Q2 when the lockdown was abolished did the savings rate decline. This also means that, consumers still have a lot of savings from the pandemic, which can be released if Covid-19 does not flare up again.

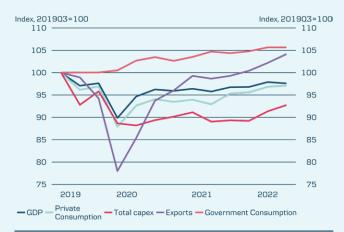
After another Covid-19 wave over the summer, the economy has hit a sweet spot in Q4 with a low number of new cases supporting the service sector. A historically weak yen is also boosting exports and supply chain bottlenecks are easing. That is also why we see Japan, at least to some extent, catching up with the global economy in Q4-Q1. Eventually, the slowdown in Japan's largest trading partners, US and China, will weigh on Japanese exporters who are largely sensitive to the global business cycle. A JPY39trillion (over 7% of GDP) supplementary fiscal package will shield consumers from the energy crisis and support the further recovery in Japan next year. However, fiscal packages like these have a history of not being fully used. With the government picking up large parts of the energy bills next year, we continue to see room for modest private consumption growth in 2023. That said, inflation will also weigh on Japanese consumers, which is aready reflected in low consumer confidence.

The Japanese labour market is notoriously tight, but reflects the weak recovery so far. That is, unemployment remains above old lows and the jobs-to-applicants ratio is far off the tightest levels in 2018 when there was more than 160 job openings for every 100 applicants.

Global recession gets in the way of reflation

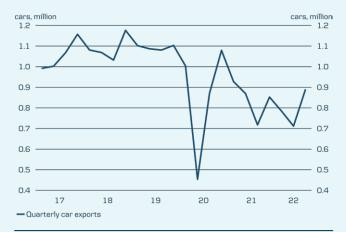
As inflation and yields have surged on a global scale, the contrast to Japan has become still more evident. Headline inflation has increased significantly, but less dramatically compared to the US and the euro area. The Bank of Japan's (BoJ) preferred measure, CPI excluding fresh food, has hit the highest level since the early 1980s, weighing on consumers who have been used to very little price moves for many years. Price increases are spreading now and inflation excluding food and energy stands at 1.5%. This largely reflects a historically large shock to import prices and inflation still looks to have a temporary nature.

Still not caught up



Source: Japanese Cabinet Office, Macrobond Financial

The pandemic has been hard on car manufacturers



Source: Japan Automobile manufacturers association, Macrobond Financial

Large accumulated savings



Source: Japanese Cabinet Office , Macrobond Financial

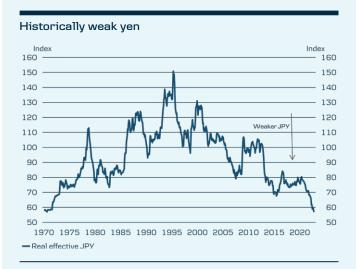
This delicate situation leaves BoJ as the odd one out among major central banks as they have fiercely defended their yield curve control (YCC) policy with massive bond buying. Japan's status as a major energy importer and the lack of tourists have driven a historical trade deficit. This has spiralled the yen to a 50-year low, adjusted for inflation. The BoJ has intervened several times in the FX market during the fall on behalf of the Ministry of Finance to support the yen. That leaves the BoJ pumping yen into the market with the one hand and buying them with the other. This is an unsustainable situation that could have serious repercussions for financial markets if the global pressure for higher yields forces the BoJ to give up on the YCC. See FX Research: Bank of Japan's Gordian knot. We still see this as a risk scenario, though, and our main scenario it that the YCC remains in place. The annual Shunto spring wage negotiations will show if companies are finally increasing workers' base pays by enough to potentially create a wageprice spiral, which is essentially what BoJ wishes for and what other central banks fear. We think the global recession will tip priorities towards job security and that will get in the way of any significant increase in wage growth and sustainable reflation. Springtime will be crucial for monetary policy in Japan, as the second and last terms of governor Kuroda and his two deputies run out. They are all fierce advocates of reflating the economy and the big question is, whether they will be replaced by doves or if the prime minister sees an opportunity to tweak BoJ leadership in a more hawkish direction.



Source: Japanese Statistics Bureau, Japanese Ministry of Labour and Macrobond Financial



Source: Japanese Statistical Bureau, Macrobond Financial



Source: Macrobond Financial

Macro forecasts - Japan

% y/y	2020	2021	2022	2023	2024
GDP	-4.7	1.7	1.4	0.7	0.9
Private Consumption	-5.9	1.1	3.0	0.9	0.8
Total fixed Investments	-5.0	-1.3	-0.8	1.3	0.6
Public Consumption	2.3	2.1	1.6	0.6	0.5
Exports	-11.7	11.9	4.7	2.5	1.5
Imports	-6.8	5.1	8.0	3.2	0.5
Unemployment rate (%)	2.8	2.8	2.6	2.8	2.8
CPI. excl. fresh food (y/y)	-0.2	-0.2	2.2	2.4	1.4
BoJ rate on deposit facility*	-0.1	-0.1	-0.1	-0.1	-0.1
10 year bond rate target*	0.0	0.0	0.0	0.0	0.0

Note: *end-year Source: Macrobond Financial, Danske Bank



Disclosures

This research report has been prepared by Danske Bank A/S ('Danske Bank'). The author of this research report is Bjørn Tangaa Sillemann, Senior Analyst.

Analyst certification

Each research analyst responsible for the content of this research report certifies that the views expressed in the research report accurately reflect the research analyst's personal view about the financial instruments and issuers covered by the research report. Each responsible research analyst further certifies that no part of the compensation of the research analyst was, is or will be, directly or indirectly, related to the specific recommendations expressed in the research report.

Regulation

Authorised and regulated by the Danish Financial Services Authority (Finanstilsynet). Deemed authorised by the Prudential Regulation Authority. Subject to regulation by the Financial Conduct Authority and limited regulation by the Prudential Regulation Authority. Details of the Temporary Permissions Regime, which allows EEA-based firms to operate in the UK for a limited period while seeking full authorisation, are available on the Financial Conduct Authority's website.

Danske Bank's research reports are prepared in accordance with the recommendations of the Danish Securities Dealers Association.

Conflicts of interest

Danske Bank has established procedures to prevent conflicts of interest and to ensure the provision of high-quality research based on research objectivity and independence. These procedures are documented in Danske Bank's research policies. Employees within Danske Bank's Research Departments have

been instructed that any request that might impair the objectivity and independence of research shall be referred to Research Management and the Compliance Department. Danske Bank's Research Departments are organised independently from, and do not report to, other business areas within Danske Bank.

Research analysts are remunerated in part based on the overall profitability of Danske Bank, which includes investment banking revenues, but do not receive bonuses or other remuneration linked to specific corporate finance or debt capital transactions.

Financial models and/or methodology used in this research report

Calculations and presentations in this research report are based on standard econometric tools and methodology as well as publicly available statistics for each individual security, issuer and/or country. Documentation can be obtained from the authors on request.

Risk warning

Major risks connected with recommendations or opinions in this research report, including as sensitivity analysis of relevant assumptions, are stated throughout the text.

Expected updates

Ad hoc

Date of first publication

See the front page of this research report for the date of first publication.

General disclaimer

This research has been prepared by Danske Bank A/S. It is provided for informational purposes only and should not be considered investment, legal or tax advice. It does not constitute or form part of, and shall under no circumstances be considered as, an offer to sell or a solicitation of an offer to purchase or sell any relevant financial instruments (i.e. financial instruments mentioned herein or other financial instruments of any issuer mentioned herein and/or options, warrants, rights or other interests with respect to any such financial instruments) ('Relevant Financial Instruments').

This research report has been prepared independently and solely on the basis of publicly available information that Danske Bank A/S considers to be reliable but Danske Bank A/S has not independently verified the contents hereof. While reasonable care has been taken to ensure that its contents are not untrue or misleading, no representation or warranty, express or implied, is made as to, and no reliance should be placed on, the fairness, accuracy, completeness or reasonableness of the information, opinions and projections contained in this research

report and Danske Bank A/S, its affiliates and subsidiaries accept no liability whatsoever for any direct or consequential loss, including without limitation any loss of profits, arising from reliance on this research report.

The opinions expressed herein are the opinions of the research analysts and reflect their opinion as of the date hereof. These opinions are subject to change and Danske Bank A/S does not undertake to notify any recipient of this research report of any such change nor of any other changes related to the information provided in this research report.

This research report is not intended for, and may not be redistributed to, retail customers in the United Kingdom (see separate disclaimer below) and retail customers in the European Economic Area as defined by Directive 2014/65/EU. This research report is protected by copyright and is intended solely for the designated addressee. It may not be reproduced or distributed, in whole or in part, by any recipient for any purpose without Danske Bank A/S's prior written consent.

Disclaimer related to distribution in the United States

This research report was created by Danske Bank A/S and is distributed in the United States by Danske Markets Inc., a U.S. registered broker-dealer and subsidiary of Danske Bank A/S, pursuant to SEC Rule 15a-6 and related interpretations issued by the U.S. Securities and Exchange Commission. The research report is intended for distribution in the United States solely to 'U.S. institutional investors' as defined in SEC Rule 15a-6. Danske Markets Inc. accepts responsibility for this research report in connection with distribution in the United States solely to 'U.S. institutional investors'.

Danske Bank A/S is not subject to U.S. rules with regard to the preparation of research reports and the independence of research analysts. In addition, the research analysts of Danske

Bank A/S who have prepared this research report are not registered or qualified as research analysts with the New York Stock Exchange or Financial Industry Regulatory Authority but satisfy the applicable requirements of a non-U.S. jurisdiction. Any U.S. investor recipient of this research report who wishes to purchase or sell any Relevant Financial Instrument may do so only by contacting Danske Markets Inc. directly and should be aware that investing in non-U.S. financial instruments may entail certain risks. Financial instruments of non-U.S. issuers may not be registered with the U.S. Securities and Exchange Commission and may not be subject to the reporting and auditing standards of the U.S. Securities and Exchange Commission.

Disclaimer related to distribution in the United Kingdom

In the United Kingdom, this document is for distribution only to [I] persons who have professional experience in matters relating to investments falling within article 19[5] of the Financial Services and Markets Act 2000 (Financial Promotion) Order 2005 (the 'Order'); [II] high net worth entities falling within article 49[2][a] to [d] of the Order; or [III] persons who are an

elective professional client or a per se professional client under Chapter 3 of the FCA Conduct of Business Sourcebook (all such persons together being referred to as 'Relevant Persons'). In the United Kingdom, this document is directed only at Relevant Persons, and other persons should not act or rely on this document or any of its contents.

Danske Bank / The Big Picture

Disclaimer related to distribution in the European Economic Area

This document is being distributed to and is directed only at persons in member states of the European Economic Area ('EEA') who are 'Qualified Investors' within the meaning of Article 2(e) of the Prospectus Regulation (Regulation (EU) 2017/1129) ('Qualified Investors'). Any person in the EEA who receives this document will be deemed to have represented and agreed that it is a Qualified Investor. Any such recipient will also be deemed to have represented and agreed that it

has not received this document on behalf of persons in the EEA other than Qualified Investors or persons in the UK and member states (where equivalent legislation exists) for whom the investor has authority to make decisions on a wholly discretionary basis. Danske Bank A/S will rely on the truth and accuracy of the foregoing representations and agreements. Any person in the EEA who is not a Qualified Investor should not act or rely on this document or any of its contents.

Report completed: Friday 25 November 2022, 11:00 CET

Report first disseminated: Monday 28 November 2022, 6:00 AM CET

Global Danske Research

Global Head of Research Heidi Schauman +358 50 328 1229 heidi.schauman@danskebank.com

Macro

Chief Economist & Head of Las Olsen +45 45 12 85 36 laso@danskebank.com

Aila Mihr +45 29 31 02 56 amih@danskebank.com

Allan von Mehren +45 45 12 80 55 alvo@danskebank.com

Antti Ilvonen +358 445 180 297 antti.ilvonen@danskebank.com

Bjørn Tangaa Sillemann + 45 45 12 82 29 bjsi@danskebank.com

Frank Jullum +47 85 40 65 40 fju@danskebank.com

Louise Aggerstrøm Hansen + 45 45 12 85 31 louhan@danskebank.com

Minna Kuusisto +358 44 260 9979 minna.kuusisto@danskebank.com

Pasi Kuoppamäki +358 10 546 7715 paku@danskebank.com

Sweden

Head of Filip Andersson +46 8 568 805 64 fian@danskebank.com

Chief economist Michael Grahn +46 8 568 807 00 mika@danskebank.com

Jesper Fjärstedt +46 8 568 805 85 jesppe@danskebank.com

Stefan Mellin +46 8 568 805 92 mell@danskebank.com

Therese Persson +46 8 568 805 58 thp@danskebank.se

Fixed Income Research

Chief Analyst & Head of Jan Weber Østergaard +45 45 13 07 89 jast@danskebank.com

Jens Peter Sørensen +45 45 12 85 17 jenssr@danskebank.com

Piet P.H. Christiansen +45 45 13 20 21 phai@danskebank.com

FX and Corporate Research

Chief Analyst & Head of Kristoffer Kjær Lomholt +45 45 12 85 29 klom@danskebank.com

Arne Lohmann Rasmussen +45 45 12 85 32 arr@danskebank.com

Jens Nærvig Pedersen +45 45 12 80 61 jenpe@danskebank.com

Kirstine Grønborg Kundby-Nielsen +45 20 30 11 61 kigrn@danskebank.dk

Credit Research

Chief Analyst & Head of Jakob Magnussen +45 45 12 85 03 jakja@danskebank.com

Benedicte Tolaas +47 85 40 69 13 beto@danskebank.com

Brian Børsting +45 45 12 85 19 brbr@danskebank.com

Christian Svanfeldt +46 076 721 6315 christian.svanfeldt@danskebank.se

Linnea Sehlberg +46 8 568 80547 sehl@danskebank.com

Louis Landeman +46 8 568 80524 Ilan@danskebank.com

Mads Rosendal +45 45 12 85 08 madros@danskebank.com

Mark Thybo Naur +45 45 12 85 19 mnau@danskebank.com

Marko Radman +47 85 40 54 31 mradm@danskebank.com

Olli Eloranta +358 407 715 769 olli.eloranta@danskebank.com

Rasmus Justesen +45 45 12 80 47 rjus@danskebank.dk

Sverre Holbek +45 45 14 88 82 holb@danskebank.com